English Transition

Goodbye, Year 2 Hello, Year 3





I Am an Amazing Person!

Read and complete the sentences in the stars below. You can draw or write the answers.





SPaG Activities

Section 1

if after because

Choose the best conjunction to fill the gap in each sentence:

a. Mrs French will not be a happy teacher

_____ Class 10 are badly

behaved again today.

b. Josie will be allowed to play outside

_____ she has finished

her homework.

c. The boys received a bravery award

_____ they saved the man

from drowning.

Section 2

Mr Whoops has accidentally jumbled up an adverb. Can you help him to unjumble it?

yafesl ____

Section 3

Add -er and -est suffixes to these root words:

safe _____

early ______

Section 4

Look at the picture. Can you write a sentence about it using the past tense?



Section 5

Add commas to the list in this sentence:

Ben filled the car boot with a sleeping bag a tent a camping stove and his rucksack.

Section 6

Can you uplevel this sentence by adding an expanded noun phrase?

The boy lay under his duvet.

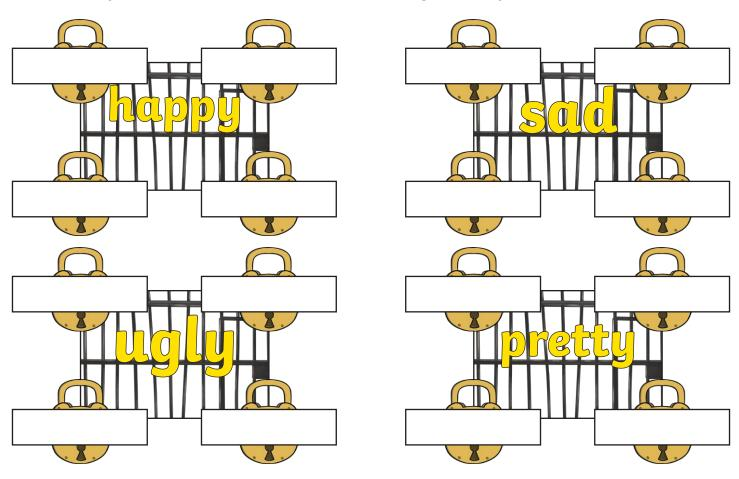






Jailbreak

All of these dull adjectives have been put into jail for boring teachers to sleep! Can you think of four new adjectives for each word which mean the same thing but are far more exciting? Write one adjective on each padlock to keep the boring word in jail.



Pick your favourite adjective prisoner, then write one sentence for each of the new adjectives you have thought of.



Emoji Phonics Mosaic

Read the words with the different suffixes.

Use the key to colour in the squares to reveal the hidden picture.

Real words with the suffix -ly = yellow

Real words with the suffix -ful = white (blank)

Nonsense words with the suffix -ly = black

Nonsense words with the suffix -ful = pink

spitely	cheerly	slowly	lovely	nicely	safely	quickly	watchly	mouthly
painly	sadly	strangely	coldly	cleverly	brightly	shyly	quietly	fearly
sweetly	spiteful	painful	watchful	cleanly	mouthful	fearful	stressful	loudly
softly	delightful	hopely	cheerful	wisely	thankful	hurtly	wonderful	firstly
calmly	hateful	harmful	useful	rudely	truthful	restful	helpful	bravely
sadful	slowful	badly	carefully	deeply	finally	gladly	loveful	quickful
strangeful	cleverful	kindly	smoothly	boldly	clearly	cleverly	brightful	sweetful
deadly	exactly	gladly	wishly	carely	wonderly	dimly	roughly	loudly
stressly	clearly	crisply	gravely	safely	thickly	secretively	jokingly	truthly
harmly	usely	strangely	speedily	normally	curiously	uselessly	colourly	restly





Spot Mr Whoops' Mistakes

Mr Whoops is a little bit clumsy...OK, OK, he's very clumsy! Even though he's really trying hard with his writing, he's still accidentally misspelt 12 of his Y1/Y2 common exception words. Can you spot his mistakes?

Highlight them in the passage of text.

Could you then correct the words at the bottom of the sheet and create a list for Mr Whoops to practise?



Th weather wus so beutifull tuday that my clas were allowed to stay outside for ower art lesson. We sat on the gras and looked at preety, colourful flowers. I had a plante that looked like it was made from gowld because the sun was shining on it. There were lots of wilde flowers in our school forest. I hope we do a lesson like that agen soon.

Mr Whoops needs to practise these words:







Summer

S u n g \mathfrak{a} S S h i d α y ojfri b S S e m t C 0 S m a n S u \mathfrak{a} m n m d t n e u m 0 p k b h m t p n 0 i S e e p \mathfrak{a} C h h n n C n S S p W g f d t a C u g Z q d b e n bi S e p e y

holiday beach sunglasses
deckchair barbecue sandcastle
sunshine camping butterfly
frisbee swimming





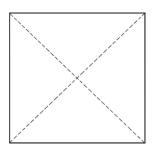


Summer Stories

Fortune Teller

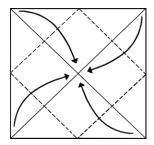
Instructions

(1)



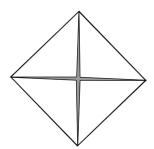
With pictures face down, fold on both diagonal lines. Unfold.

(2)



Fold all four corners to the centre.

3

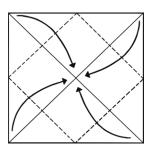


Turn paper over.

 $\overline{7}$

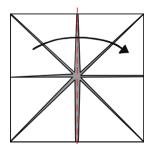


(4)



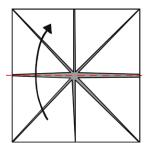
Once again, fold all corners to the centre.

(5)



Fold paper in half and unfold.

(6)



Fold in half from top to bottom. Do not unfold.

Slide thumbs and forefingers under the squares and move the fortune teller back and forth to play.





